


Informing and Validating Clinical Pathways

InterRAI Data and How We Use It



Andrea Davidson
HOP Portfolio Manager
Canterbury Health System



 Two types of InterRAI used in the Community, the Homecare Assessment (NASC Assessors) & the shorter Contact Assessment (HBSS Providers)

InterRAI data received and stored locally every

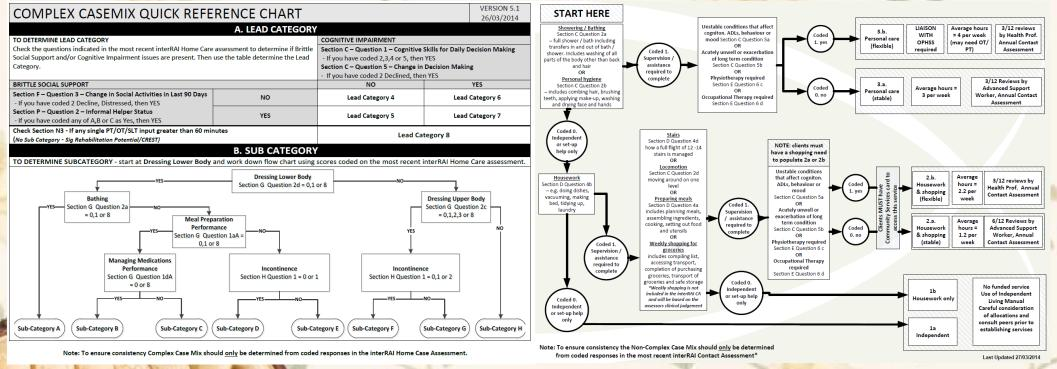
week

Service data received from HBSS providers on a monthly basis



Long te	rm Home based su	pport cli	ents						
NHI	Ethnicity	Refer Date	Admit Date	On Hold date	Refer Discharge	DA Client	PC Client	SW Client	Reass
ABC1234	NZ European	29/06/2012	29/06/2012			23.75	37.5	0	1
ABC1235	NZ European	18/04/2018	18/04/2018			3	0	0	1
ABC1236	NZ European	19/06/2017	19/06/2017			4	0	0	1
ABC1237	NZ European	20/12/2011	20/12/2011			4	0	_	1
ABC1238	Not Stated	15/10/2018	15/10/2018			0	8	_	i
ABC1239	NZ European		19/01/2016			4	6.75		
ABC1240	NZ Maori		19/09/2018			5	0	_	
ABC1241	NZ European		16/02/2006			5	0		
ABC1242	Not Stated	28/05/2015				3	0	_	
ABC1242	European not Defined		18/04/2018			1.5	6.75	_	
	NZ European		16/04/2019			1.5	0	_	i
ABC1244	NZ European	13/02/2017	14/02/2017			4	9		i
ABC1245	NZ European	3/10/2017				4	0		
ABC1246	NZ European		10/05/2018			4	0	_	
ABC1247	NZ European		22/02/2016			4	9	_	
ABC1248	Not Stated		13/12/2018			1.5	11.5		
ABC1249	NZ European		30/01/2017			1.5	0		
ABC1250	NZ European		25/11/2015			4	0	_	
ABC1251	NZ European		22/02/2019			6	0	_	
ABC1252	NZ European		11/06/2018			3	4.5	_	
ABC1253	Not Stated	7/11/2011	7/11/2011			8	15.25	_	
ABC1254	NZ European	19/03/2019				2	0	_	
ABC1255	NZ European		19/04/2016			0	32.25		
ABC1256	NZ European	5/07/2018				0	23		
ABC1257	NZ European		27/05/2019			0	3		
ABC1258	NZ European		15/12/2016			3	0	_	
ABC1259	NZ European		14/01/2019			35.75	54.75		
ABC1260	Not Stated		12/05/2017			4	29.25		
ABC1260 ABC1261	NZ European	26/07/2016				2	0	_	
	NZ European		23/08/2012			8	0	_	
ABC1262	NZ European	8/10/2018				2	0	-	
ABC1263	NZ European		22/09/2010			2	0	_	
ABC1264	NZ European		22/01/2016			4	0	_	
ABC1265	NZ Maori	27/08/2014	27/08/2014			6	0	0	1

Using the InterRAL CA (Contact) (Non-Complex) and InterRALHC (Homecare) (Complex) Assessments

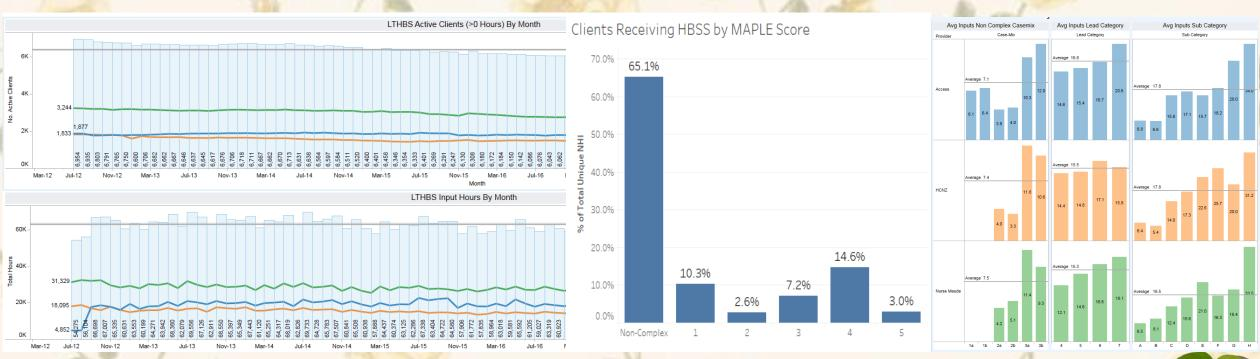


Casemix concerns the mix of people assessed, as

described by a system which aggregates information about that person into groups based on their health condition and functionality. Casemix systems are used for a variety of purposes including hospital and service planning, clinical reviews, funding, monitoring, management and benchmarking.



Matching the InterRAI data with our HBSS provider data gives us a more informed view of service delivery, looking at trends over time



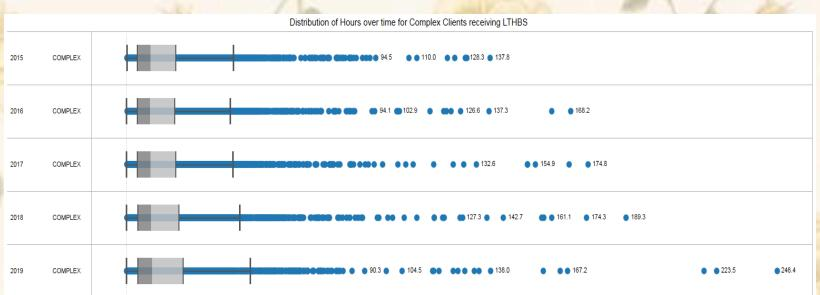
.... And informs our model of care across all three HBSS providers

Monitoring service inputs – active client count, total hours, % of clients who require 24hr supervision (Maple score 5)

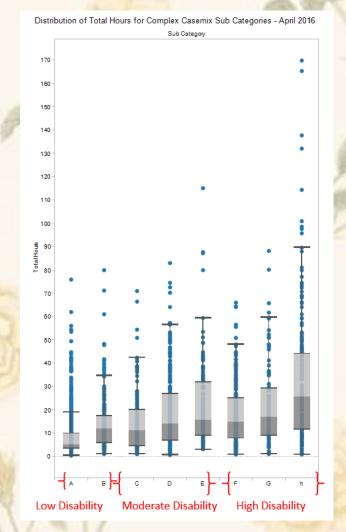




Matching the InterRAI data with our HBSS provider data gives us a more informed view of those living in community with supports

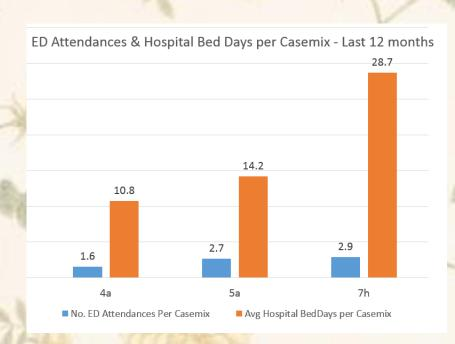


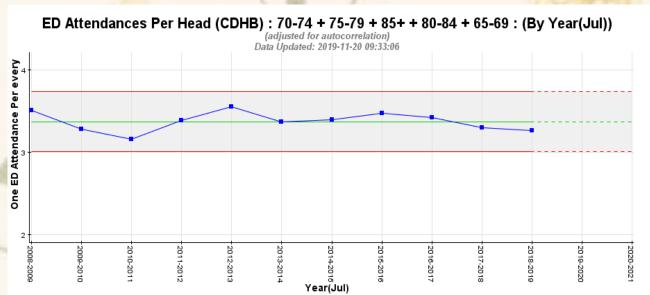
A deeper dive – looking at changes in client complexity over a 5 year period and how service inputs change depending on the level of disability



Matching the InterRAI data with secondary care data gives us a more informed view of those living in our community with, or without, supports ...







ED attendances per head are an average of 3.4 per year over the last 5 year period. This then leads to the conclusion that by providing appropriate care in accordance with a casemix defined person centred plan, derived from InterRAI, ED attendances are reduced for the 65+ population. This information enables us to validate the model of care provided in the community.